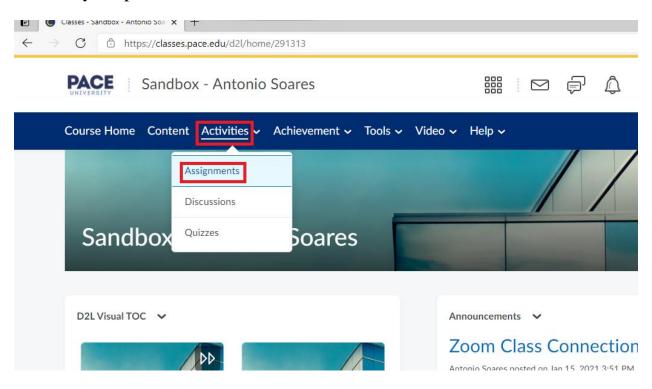
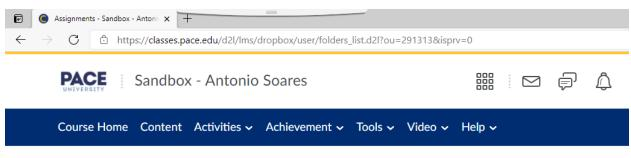
STUDENT CLASSES.PACE.EDU EXAM INSTRUCTIONS

- 1. Go to your course on Classes.pace.edu.
- 2. On the Blue Navigation Bar Click on "Activities".
- 3. Then Click on "Assignments".
- 4. You will see your exam.
- 5. Click on your exam to open it.
- 6. When you have completed your exam, save the file in Word:
 - a. Include your anonymous ID number as part of the file name and on every page of the document.
 - b. Do not include any identifying information anywhere in your document, including your name.
 - c. Make sure to remove any identifying properties in your document. For instructions, go to http://libraryanswers.law.pace.edu/faq/164905 These instructions are also covered in the accompanying video tutorial.
 - d. **Do not submit a pdf**. Doing so could interfere with and delay the grading of your exam.
- 7. When you are ready to submit your exam, go back to Assignments.
- 8. Click on Your Final Exam to Submit
- 9. Scroll down and click on "Add file".
- 10. Click on "My Computer".
- 11. Click on "Upload".
- 12. Browse through your files to find and upload your saved exam with your answers.

- 13. Click "Add".
- 14. You will then see your exam listed under
- 15. Click "Submit"
- 16. If you encounter problems submitting your exam on Classes.pace.edu, you can always contact the Registrar to have them forward your exam to your professor.





Assignments

View History

Assignment	Completion Status	Score	Evaluation Status
No Category			
Final Exam	Not Submitted	-/-	

Assignments > Final Exam

Final Exam



Start Date

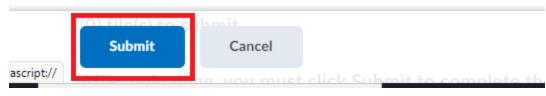
Mar 25, 2021 12:01 AM

End Date

Mar 30, 2021 11:59 PM

Submit Assignment

Files to submit *



Final Exam

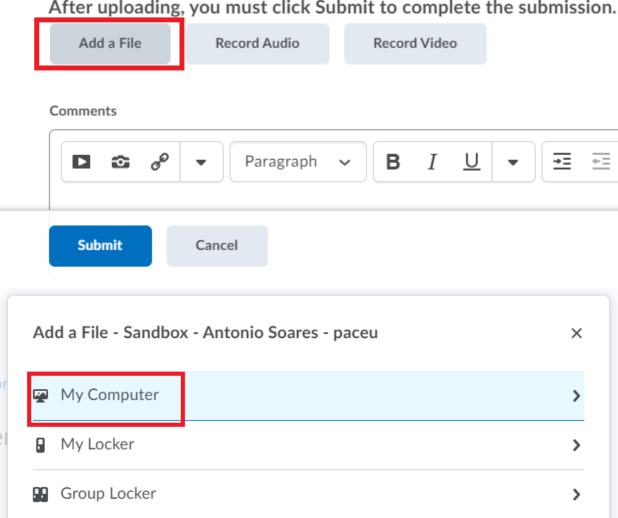
Show Assignment Information

Submit Assignment

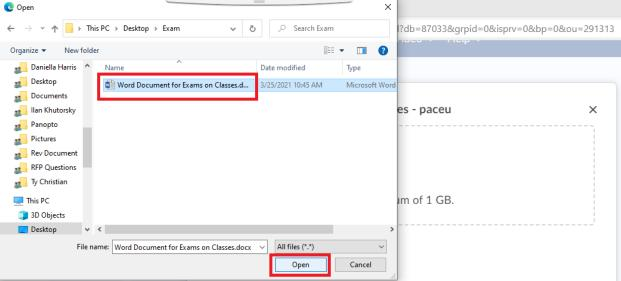
Files to submit *

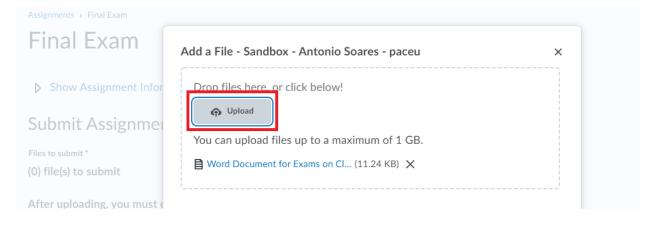
(0) file(s) to submit

After uploading, you must click Submit to complete the submission.









After uploading, you must click Submit to complete the submission. Add a File Record Audio Record Video ■ Word Document for Exams on Classes.docx (11.24 KB) × Source: My Computer Comments <u>U</u> B I⇒Ξ Paragraph ~ Submit Cancel

Review Assignment Submission

File submission successful

Submission ID

141084

Submission(s)

■ Word Document for Exams on Classes.docx (11.24 KB)

Comments

Assignment

Final Exam

Submission Date



View History

Upload More Files

